# Increasing Utilization of Contrast-enhanced Ultrasound During Abdominal Biopsies:

Impact of an Educational Training Program

Lisa Ho, M.D.

James Ronald, M.D.

Benjamin Wildman-Tobriner, M.D.

## Introduction

2018-2020 U/S guided targeted liver biopsies

50 Liver lesions non-visualized by U/S





### Introduction

#### Contrast enhanced ultrasound for solid organ biopsy

- Increase diagnostic accuracy (Wu W et al Radiology online before print 8.2.22)
- Improve visualization of target
- Avoid areas of necrosis or non-viable tissue

#### Quality Improvement Project Goals

- Increase utilization of UCA during ultrasound-guided abdominal organ biopsies
- Reduce number of cases aborted or rescheduled for CT
- Decrease cost and/or delays in patient care

## 50 y/o M newly dx CRC





## **Methods**

## Quality Improvement Interventions

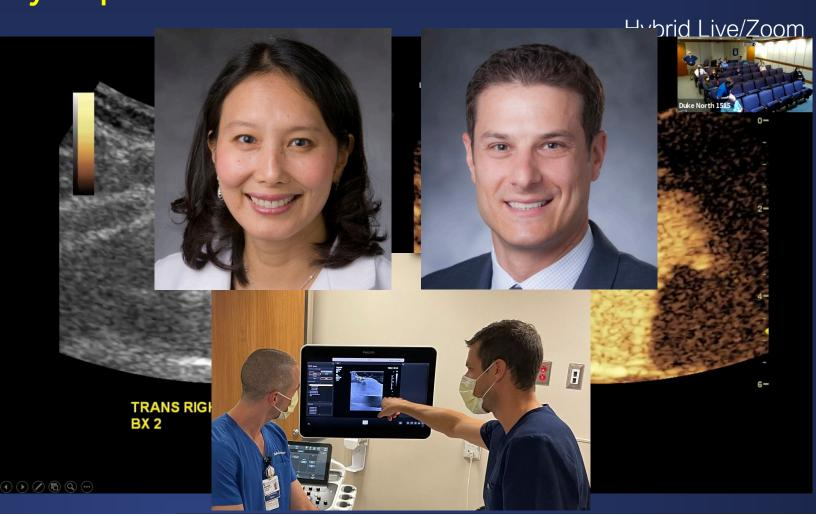
#### **Educational Training**

- Didactic teaching
- Case presentations

#### **Direct Hands-on Teaching**

- Two attendings experienced with Lumason
- Assist IR attending with Lumason administration and biopsy execution

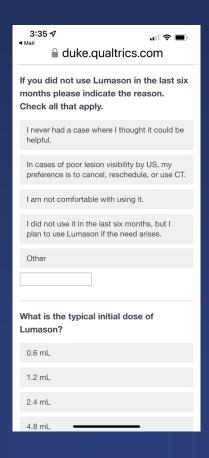




### **Methods**

## What is the efficacy of two Educational Interventions?

Calculate %
Lumason assisted
liver and kidney biopsies
6 months before
and
6 months after
Educational Training



#### Anonymous surveys

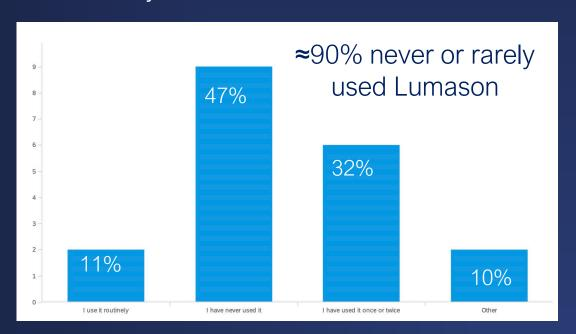
- Level of understanding
- Acceptability
- Overall experience

### Results

- Usage of Lumason before/after Educational intervention
  - 6 months before 5.8% (10/172)
  - 6 months after 10.0% (16/160); P = 0.09
- # of attendings reported using Lumason
  - 6 months before 21.4% (3/14)
  - 6 months after 57.1% (8/14); P = 0.03; 5/8 new users

## **Pre-Educational Intervention Survey Results**

Have you ever used Lumason?



Other: A few times Reasons for not using Lumason



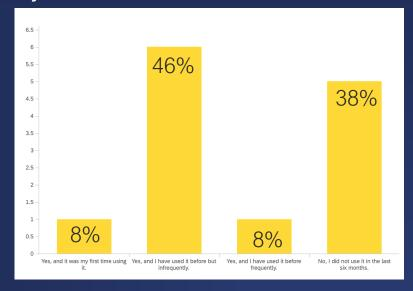
Other:
Disrupt workflow
No need



# Post-Educational Intervention Survey Results

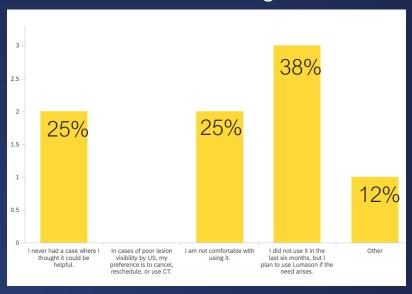
Did you use Lumason in the last 6 months?

>50% first time or previously rarely used



25% not comfortable using Lumason, decreased from >70%

#### Reasons for not using Lumason



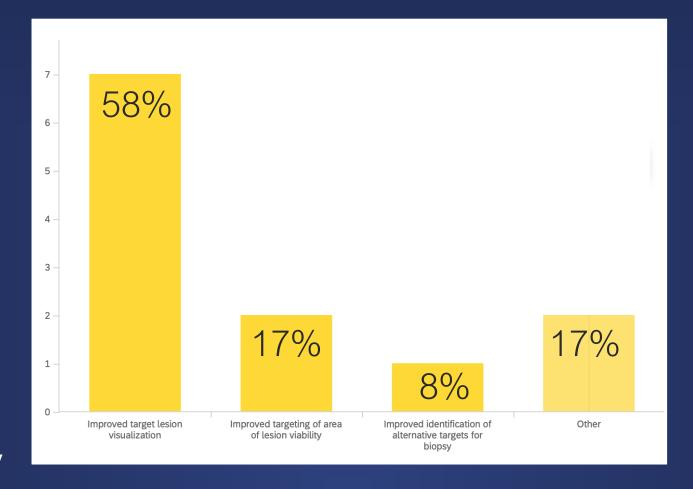
Other:

N/A

# Post-Educational Intervention Survey Results

If you did use Lumason in the last 6 months, was it helpful?

>50% improved target visualization



#### Other:

- Did not use
- Was not helpful



### Discussion

- Ultrasound contrast agent, Lumason, underutilized for U/S guided interventional procedures
- Unfamiliarity is the major reason for not using Lumason
- Educational training program increased utilization of Lumason
- Patient care improved by increasing biopsy success rate and reducing diagnostic delays and cost