Implementation of Radiology E-Consults at an Academic Medical Center.

Kalpana Suresh, MD Mitchell Schnall, MD, PhD Charles E. Kahn, Jr., MD, MS Mark Rosen, MD, PhD Scott O. Trerotola, MD Hanna Zafar, MD, MHS Tessa S. Cook, MD, PhD With special help from all the HUP Radiologists.

Radiology E-Consult

- Provider-to-provider asynchronous communication via Epic/Sectra (EHR) to improve access to Radiology expertise.
- Conceived to provide **timely care** without an office visit.
- Avoid informal "curbside" consultations.
- Improve workflow (fewer reading room interruptions).
- Reduce cost, improve patient/physician experience and help reduce unnecessary in-person visits.

Penn Medicine Fiscal Year 2020

	Total	HUP	PAH	PPMC	ССН	LGH	PMPH
Outpatient visits	5,684,554	1,830,448	255,680	240,254	420,188	1,156,129	211,014
ED visits	337,712	59,016	39,112	46,395	37,043	111,931	44,215
Adult admissions	129,016	33,473	17,923	17,244	14,132	29,245	16,999
Births	19,272	4,381	5,357	-	2,967	4,312	2,255
Licensed beds	2,941	807	475	375	252	603	429
Physicians	8,923	2,488	1,632	1,746	703	909	1,445

Penn Medicine Primary Care Service Line

Approximately 103 Primary Care Practices [350 Physician FTEs and 150 APP FTEs] Approximately 600,000 active patients and over 1.5 million patient visits annually.

Placing and Receiving a Radiology E-Consult

☐ Procedures ≈					
3		Name			
	Q	E-CONSULT ENDOCRINOLOGY			
	\bigcirc	E-CONSULT GI - GENERAL			
	\bigcirc	E-CONSULT INFECTION DISEASE			
	\mathbf{Q}	E-CONSULT CARDIOLOGY			
	\bigcirc	E-CONSULT RHEUMATOLOGY			
		E-CONSULT DIABETES			
		E-CONSULT FAMILY MEDICINE			
		E-CONSULT GENETICS			
		E-CONSULT GI - HEPATOLOGY			
		E-CONSULT PHARMACOGENOMICS			
		E-CONSULT RADIOLOGY			
		E-CONSULT RENAL			
		E-CONSULT SLEEP			

n - . . .

E-CONSULT RADIOLOGY	✓ <u>A</u> ccept × <u>C</u> ancel
Process Instructions:	**When you sign this order, it will automatically route to the responding e-consult pool of specialists. Expect a reply within 3 business days.**
\rm I am:	Requesting advice for test/imaging interpretation or diagnostic next steps (best test) 🔲 Requesting advice on management
	Requesting input on workup in anticipation of a specialist office visit
• Has this patient seen a s	Yes No Maybe
• Would you have referre	d this patient for an in person visit if e-consult wasn't available? Yes No
Time spent preparing ar	nd sending e-consult:
	< 15 minutes 15 - 30 minutes > 30 minutes
Comments:	
	Please state your E-consult question here:
	Share relevant data here, especially if data may be limited in the chart:
	(The Comments field contains unfilled variables (****') or SmartLists.
ULLES GROUND GI/GU	
Study History O Reco	ent Studies Report 📔 🖉 Personalize 👻 🗐 Location Management 🛃 Epic Team Help 💦 🤌 🤔 🤚 🖆 t 🗸 🗗 Log (
	Ţ
	Refresh Setting
P CT Body to Protoc	col: 198 🕴 🤋
P MR Body to Proto	col: 269 📍 4

Types of Questions

• Next best test to order.

- Concern for Cholangiocarcinoma. What is the next best test to order?
- CTA for AVR showed growing pancreatic mass. CT vs MRI for further work-up.

• Follow-up guidelines.

• Patient had recent normal breast MRI (within 3 months). Does patient need a screening mammogram at this time?

• Clarification of the impression.

• Patient had pulmonary granulomas on coronary calcium scoring CT. Does this require additional work-up?

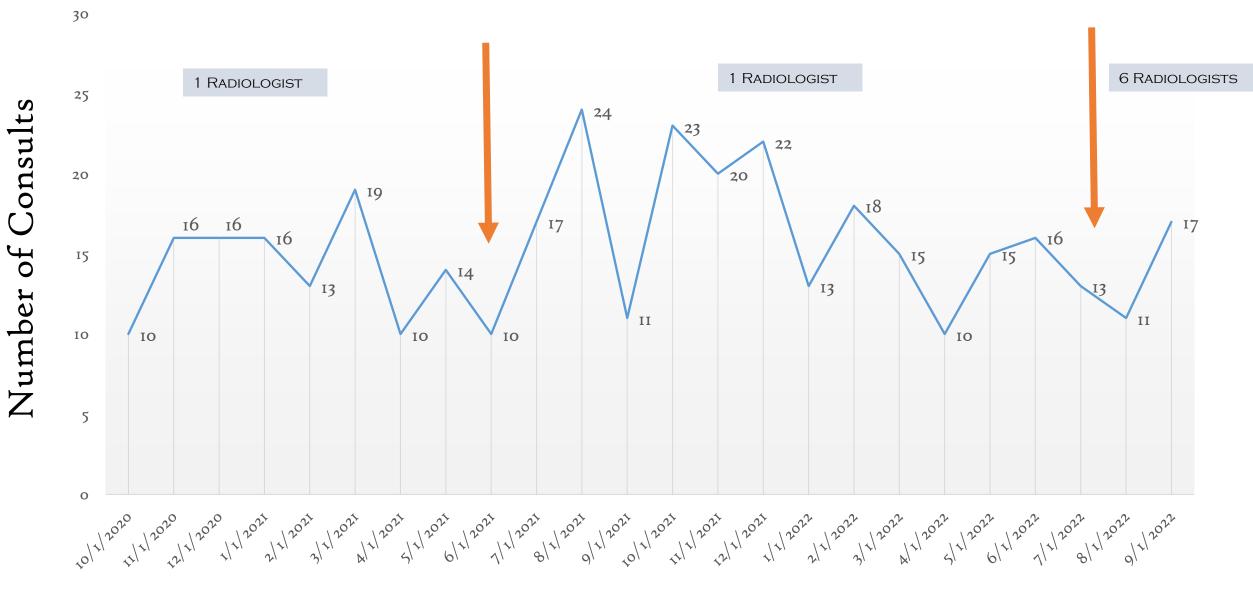
• Contrast/Protocol questions.

- Patient with abdominal pain, dilated CBD and weight loss. PennChart has an order for MR abdomen secretin protocol. Is this an appropriate order to exclude pancreaticobiliary pathology? Does this patient require contrast?
- GFR related questions.

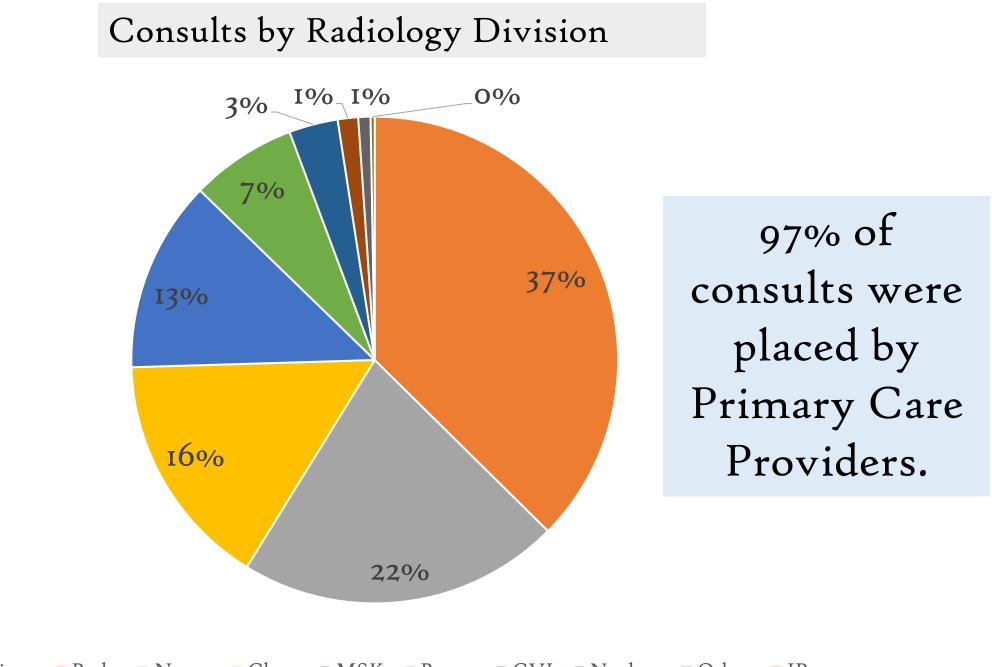
• Miscellaneous.

- Are any of the lymph nodes seen on recent CT amenable to US or CT-guided biopsy.
- Patient requiring MRCP for pancreatic lesion but has braces.

Radiology E-Consult

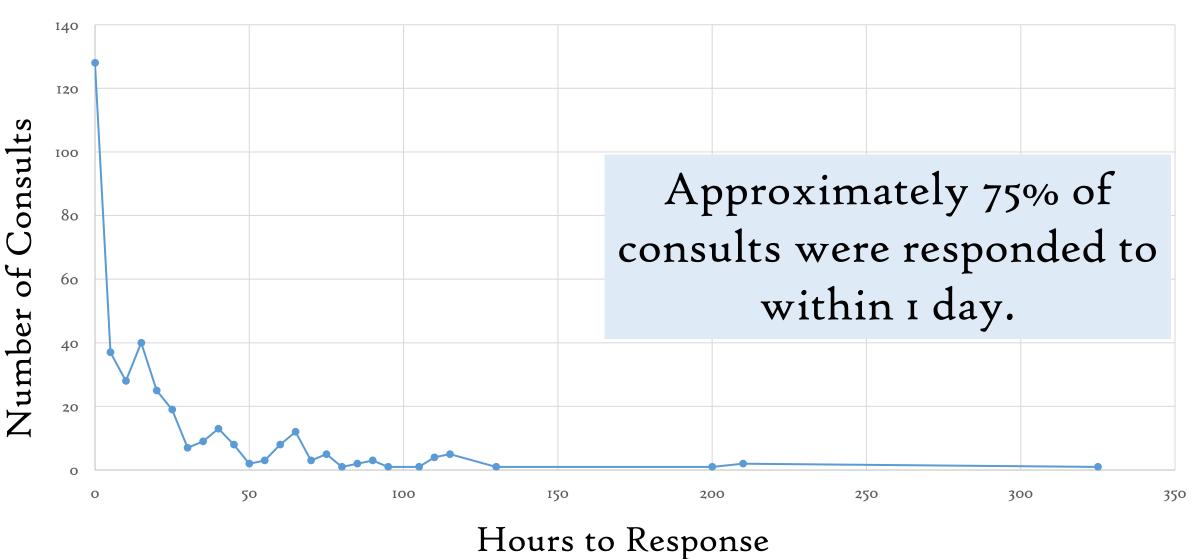


Consult Month

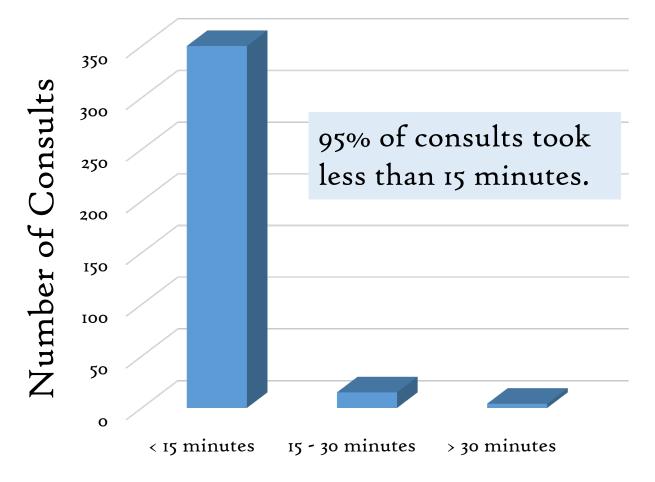


■ Divison ■ Body ■ Neuro ■ Chest ■ MSK ■ Breast ■ CVI ■ Nuclear ■ Other ■ IR

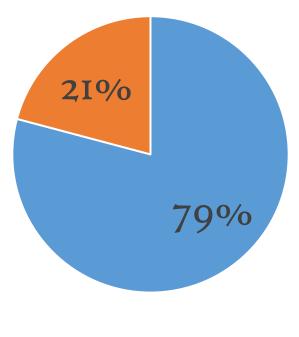
Radiology Response Time







Would you have made a referral had E-Consult Services not been available?



No Yes

Future Directions

- Reduce turnaround time for E-Consult responses.
- Reduce number of unnecessary Specialist referrals.
- Study the cost reduction in advanced imaging.
- Expand beyond PCP base.
- Increase the number of Radiology Subspecialists in the E-Consult pool.
- Survey PCPs for feedback/satisfaction.