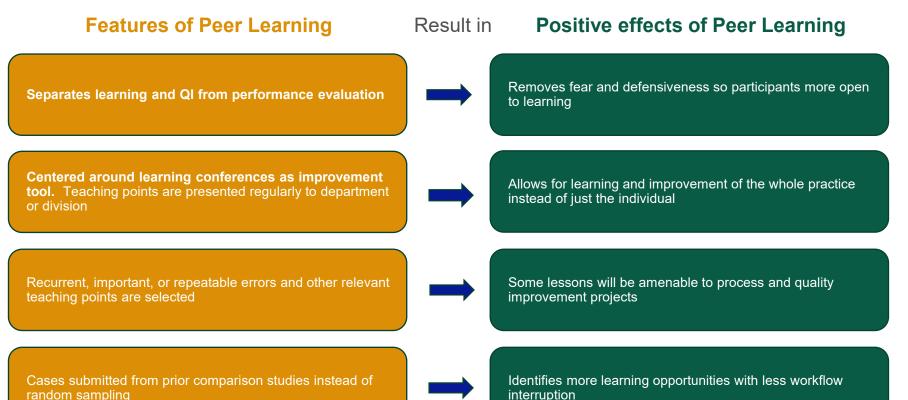
A Peer Learning Conference in Emergency Radiology

Eric Schmidt; Hao S. Lo, MD, MBA; Amina Saghir, MD



What is peer learning?

An alternative to peer review inspired by non-punitive error reporting and the just culture patient safety model



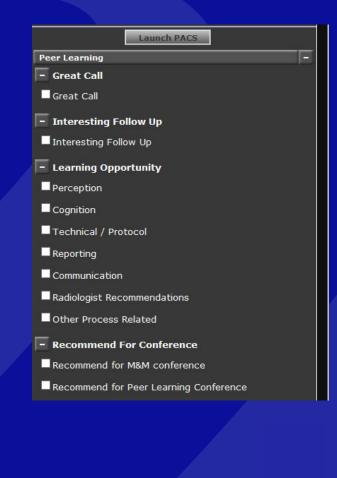
Our emergency radiology peer learning conference

- Cases read in ED are selected from department-wide peer learning system
 - Academic department with 81 clinical faculty reading one million studies annually
 - ED division covering five emergency departments 24/7, with 11 faculty and one fellow, reading 200,000 studies annually



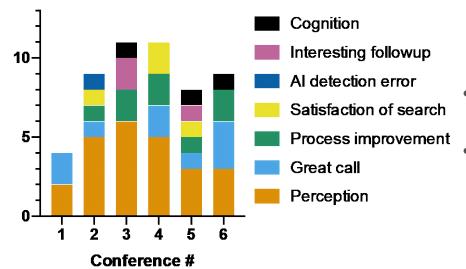
Our emergency radiology peer learning conference

- Cases reported using peer learning software with PACS integration (right)
 - Identified by radiologists in the ED and other divisions, allowing interdisciplinary feedback.
- Bimonthly Zoom conference with faculty in the ED division
 - Five to 15 cases presented anonymously
 - One faculty member leads group case discussion to identify consensus for sources of error, process improvement opportunities, and other lessons learned



Emergency radiology peer learning conference highlights a variety of cases

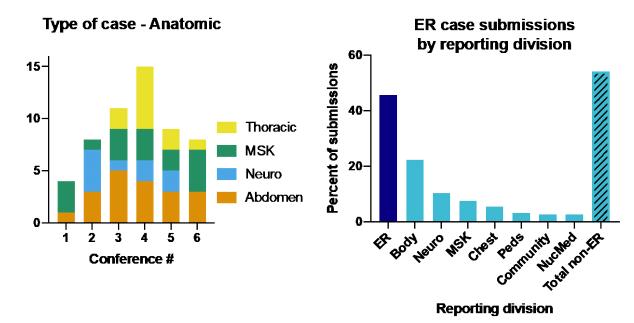
Conference volume by Category of Learning Opportunity



- Varied learning opportunities
- Categories of perception, cognition, and satisfaction of search allow discussion of diagnostic error
- Positive feedback with discussion of great calls
- Most conferences identified process improvement opportunities.



Emergency radiology peer learning promotes inter-division feedback



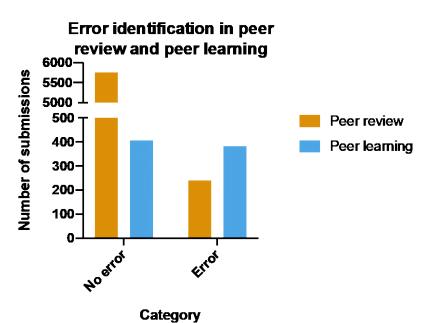
The ED division is in a unique position to be able to review and be reviewed by multiple divisions, increasing learning opportunities and interdisciplinary feedback. Around half of cases are reported by other divisions.



Peer learning has improved case identification over peer review

Positive effects of non-punitive, learning and improvement focused program:

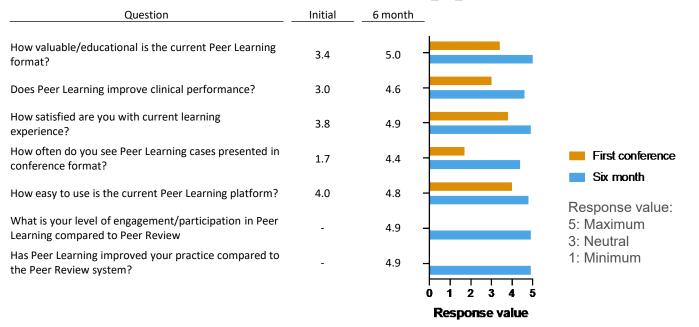
- Identifies more errors with less dedicated review time
- Identifies non-error learning opportunities



No errorErrorPeer reviewRADPEER 1RADPEER 2a or higherPeer learning"Great call" or "Interesting followup"All others



Survey after first conference and six months shows broad support



Survey data show strong support for peer learning as a tool to promote continuing education and clinical improvement. Feedback improved over time as participants became more familiar with the new system and case submission increased.



Lessons learned

- All survey respondents preferred peer learning as a learning and process improvement tool.
- Effectiveness improves with buy-in, familiarity, and engagement of participants
- Departmental peer learning infrastructure facilitates input from other divisions. This allows for a variety of expertise and robust case identification for a small-medium division.



Limitations

- Survey data is subjective, not a measure of diagnostic accuracy or patient outcomes
- Requires access to prior imaging e.g. shared EMRs/PACS
- Opportunity cost—loss of randomized review and resulting performance data
 - This data is subject to sampling error and interpersonal biases
 - Randomized review could be implemented for peer learning if desired

Current and future direction

- Increase participation throughout all 11 divisions, with goal of two weekly submissions per radiologist
- Include residents, fellows
- Monitor quality improvement projects originating from conference

References:

- Broder, J. C., Doyle, P. A., Kelly, L., & Wald, C. (2019). How We Do It: Operationalizing Just Culture in a Radiology Department. American Journal of Roentgenology, 213(5), 986-991. doi:10.2214/ajr.19.21566
- Broder, J. C., Scheirey, C. D., & Wald, C. (2021). Step by Step: A Structured Approach for Proposing, Developing and Implementing a radiology peer learning program. *Current Problems in Diagnostic Radiology*. doi:<u>https://doi.org/10.1067/j.cpradiol.2021.02.007</u>
- Donnelly, L. F., Larson, D. B., Heller, R. E., III, & Kruskal, J. B. (2018). Practical Suggestions on How to Move From Peer Review to Peer Learning. *AJR Am J Roentgenol*, *210*(3), 578-582. doi:10.2214/ajr.17.18660
- Itri, J. N., Donithan, A., & Patel, S. H. (2018). Random Versus Nonrandom Peer Review: A Case for More Meaningful Peer Review. *Journal of the American College of Radiology*, 15(7), 1045-1052. doi:10.1016/j.jacr.2018.03.054
- Larson, D. B., Donnelly, L. F., Podberesky, D. J., Merrow, A. C., Sharpe, R. E., Jr., & Kruskal, J. B. (2017). Peer Feedback, Learning, and Improvement: Answering the Call of the Institute of Medicine Report on Diagnostic Error. *Radiology*, 283(1), 231-241. doi:10.1148/radiol.2016161254
- Larson, D. B., & Nance, J. J. (2011). Rethinking peer review: what aviation can teach radiology about performance improvement. *Radiology, 259*(3), 626-632. doi:10.1148/radiol.11102222
- Marx, D. (2019). Patient Safety and the Just Culture. *Obstetrics and Gynecology Clinics of North America*, 46(2), 239-245. doi:10.1016/j.ogc.2019.01.003
- Trinh, T. W., Boland, G. W., & Khorasani, R. (2019). Improving Radiology Peer Learning: Comparing a Novel Electronic Peer Learning Tool and a Traditional Score-Based Peer Review System. *AJR Am J Roentgenol*, 212(1), 135-141. doi:10.2214/ajr.18.19958
- Trinh, T. W., Shinagare, A. B., & Khorasani, R. (2018). Yield of Learning Opportunities From a Radiology Random Peer Review Program. *AJR Am J Roentgenol*, *211*(3), 630-634. doi:10.2214/ajr.17.19373

Questions? Email: Eric.Schmidt@umassmed.edu 10